



RESERVE YOUR PRICELESS TREASURES

The PMCG humidity generator is a novel approach for controlling humidity in museum quality display cases. PMCG units are based on solid state technology - unlike other units, they require neither filling nor emptying of reservoirs. Once the machine is setup, the humidity inside the display case can be controlled for years without the necessity of removing condensate, checking the water level, adding water or any other regular maintenance.

Solid State Microclimate Generator for Museum Showcases

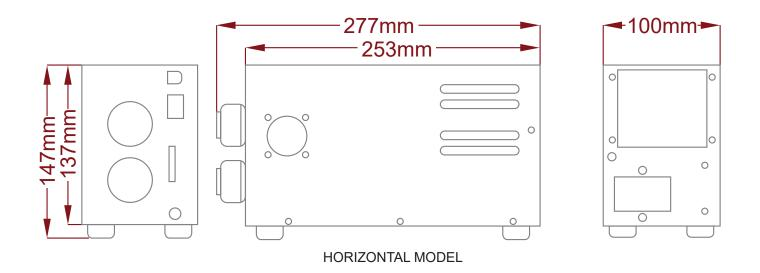
PMCG devices are able to maintain relative humidity from below 20% up to 60%, atambient temperatures of below 0°C up to 40°C. Units come equipped with a WiFi network connection for remote control and data transmission.

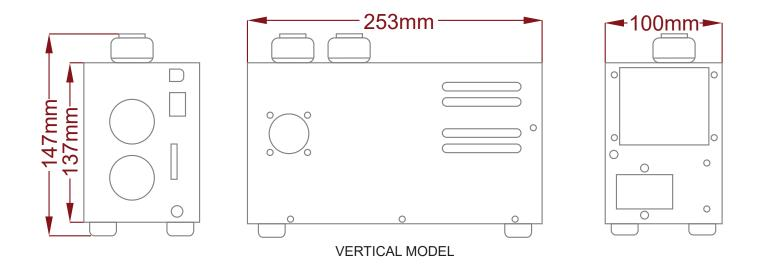
/ATECH

PMCG units are the of a modular design; the main unit can be connected to many slave units to achieve the necessary capacity as needed. Installations can economically be custom designed to any application, using only the capacity required. Units are whisper quiet (<20db), use very little power, and require no special ventilation.

Machines are built in two different modes and two arrangements:

DD – provides **Dehumidifying Only**. DD units are ideal for low level RH applications (eg. 20%) where ambient RH will always be higher than the target RH inside the case. DD units effectiveness at very low rh levels is dependent on showcase design and proper installation. **DH** – provides both **Humidifying and Dehumidifying**. The DH units may be used for all applications. Minimum humidity levels achievable with DH units will depend on ambient conditions, but will DH units are less effective at very low humidities (under 30%).

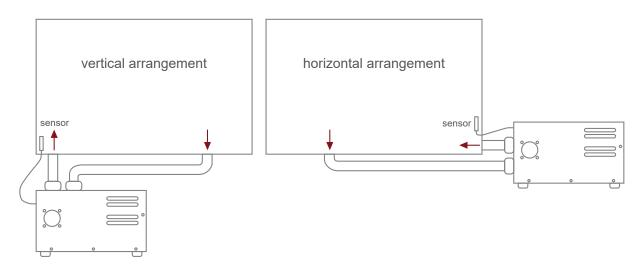








The PMCG unit should be installed in the close vicinity of a controlled display case (eg. in a cabinet under the case) and is connected to the case with 2 hoses (supply and return, 3/4 inch / 20 mm ID). There is no special recommendation for the enclosure except that it should be adequately ventilated. A standard power outlet is required, 110 VAC or 220 VAC / 50 or 60 Hz.



The PMCG is produced in two arrangements: vertical and horizontal. Choose the best version for your application.

The layout of the supply and return hoses leading to the case can have substantial impact on the performance of the unit. Both hoses should be as short as possible. Avoid bends in the hose and the use of elbows or fittings. Use large radius bends when necessary, and as few as possible. (Any sharp bends, elbows or fittings in the hoses can significantly reduce the PMCG's performance!)





EXTERNAL CONNECTION

The PMCG is equipped with a external connector for an OUT OF RANGE alarm. This alarm is a 12 VDC connector to power an LED or other 12VDC device. This alarm will be activated when the RH at the sensor is lower or higher then a value set in the controller by the user.

MASTER/SLAVE CONFIGURATION

When it is necessary to control humidity in a single large or leaky showcase, multiple units may be connected in a master/slave configuration. The master unit can be connected to a remote monitoring system as normal, and up to five slave units can provide extra control capacity to achieve the desired conditions.



Existing museum Wi-Fi networks may be used to connect the units to the internet, and rhmonitoring.com is accessible through any web connectable device. Monitoring can be done from any location.

Using rhmonitoring.com, an operator can read the current relative humidity and temperature conditions, check historical data, examine graphs and change some parameters. Notifications and alarms, such as "Out of Range" may be sent by email as required.